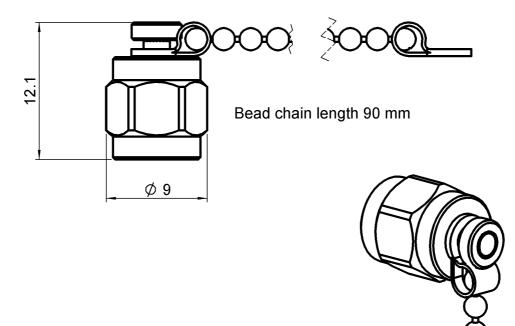

COAXIAL TERMINATION SMA MALE

18 GHZ 1W Z50

R404.212.122

Series: TERMINATION





All dimensions are in mm.



COMPONENTS	MATERIALS	PLATING(µm)
BODY CENTER CONTACT OUTER CONTACT INSULATOR GASKET SUBSTRATE RESISTOR OTHERS PARTS	STAINLESS STEEL BERYLLIUM COPPER PTFE ALUMINA THIN FILM	PASSIVATED GOLD 2.5 OVER NICKEL 1

Issue: 0848 C

In the effort to improve our products, we reserve the right to make changes judged to be necessary.



TECHNICAL DATA SHEET

2/2

COAXIAL TERMINATION SMA MALE

18 GHZ 1W Z50

R404.212.122

Series: TERMINATION

ELECTRICAL CHARACTERISTICS

Frequency (GHz)	DC - 4	4 - 8	8 - 12.4	12.4 - 18
V.S.W.R (≤)	1.08	1.12	1.16	1.20

Operating Frequency Range	DC - 18	GHz
Impedance	50	Ω
DC Resistance	50	$\Omega \pm 5\%$
Peak power at 25°C (1µs, 1‰)	100	W
Average power at 25°C	1	W (Free Air Cooled)
		W (Conduction Cooled)

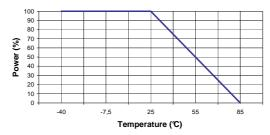
MECHANICAL CHARACTERISTICS

Connectors	SMA	MALE	MIL C39012
Weight	4,2000 g		

ENVIRONMENTAL CHARACTERISTICS

Operating temperature range	-55 /+125 °C
Storage temperature range	-55 /+125 °C

Power derating Versus temperature



SPECIFICATION

OTHER CHARACTERISTICS

100 connects or disconnects max

Issue: 0848 C

In the effort to improve our products, we reserve the right to make changes judged to be necessary.

